ENGINEERING TOMORROY



Data Sheet

Service kit Type **B0 - B62**

Thermostat for refrigerators and freezers.



Electromechanical thermostat 077B is used to control the temperature in refrigerators, upright and chest freezers, liquid coolers, bottle coolers and small commercial refrigeration appliances. The thermostat can be used as an evaporator thermostat or a room thermostat.

The thermostats are available with normal function, fixed cut-in and cut-out temperature, constant or variable cut-in temperature for automatic defrost, and with a push button for semi-automatic defrost.

All thermostats have NC (Normally closed) main contacts; i.e. they cut out the compressor current circuit on decreasing temperature.

077B thermostats are available as a standard thermostat range, as a service kit range and as customer specified versions adapted to specific appliances.

Service kit thermostats are created with specifications and accessories that allow universal application in the aftermarket, for thermostat servicing on all types of refrigeration and freezing appliances.

Service kit thermostats have a wider regulating range than standard thermostats, and have differentials that ensure sufficient standstill to protect the compressor. They enable servicing on all refrigerating and freezing appliances independent of the make of thermostats, and are contained in practical boxes complete with electrical diagram and drawings of contents.



Features

- · Product identification data laser printed on product
 - Easy and lasting product identification.
- NC (Normally Closed) main contacts.
 - Cut-out of compressor on falling temperatures.
- Terminals with spade connectors 6.3 x 0.8 mm, 4.8 x 0.8 mm or combinations.
 - Fits into the majority of household and light commercial refrigerators and freezers.
- Electrical loads of 6/36 A or 8/40 A (FLA/LRA), designed for a minimum of 300.000 cycles at full load.
 - Reliable and lasting switching function.
- Service thermostat code no. delivered in Multipack
 - Service thermostats include relevant accessories and installation guides.

Portfolio

The complete 077B portfolio is very large, but the majority of 077B products are produced to order, as specified by manufacturers of refrigeration appliances. This data sheet covers the aftermarket version of the 077B thermostats, i.e. thermostats designed to replace made to order versions in an appliance service situation.

The primary differences between made to order versions and service thermostats can be summarized as follows.

Table 1: 077B portfolio summary

-unit it of the post it of the unit it is		
	077B service kits	077B made to order
Warm cut-out [°C]	See Ordering for individual code no.	In range from \sim -30 – 15 °C in steps of 0.1 °C
Warm cut-in [°C]	See Ordering for individual code no.	In range from \sim -23 – 20 °C in steps of 0.1 °C
Cold cut-out [°C]	See Ordering for individual code no.	In range from \sim -40 – 39 °C in steps of 0.1 °C
Cold cut-in [°C]	See Ordering for individual code no.	In range from \sim -33 – 12 °C in steps of 0.1 °C
Capillary tube length	0.6 m 0.9 m 1.0 m 1.2 m 1.3 m 1.6 m 2.0 m 2.3 m	0.6 - 2.9 m
Connection terminals	4.8 x 0.8 mm All 6.3 – 4.8 x 0.8 Mix 6.3 x 0.8 mm All	4.8 x 0.8 mm All 6.3 – 4.8 x 0.8 Mix 6.3 x 0.8 mm All Terminal 4 single
Barometric pressure setting	1013 hPa (760 mm Hg)	Altitude adjusted
Approvals	BEAB UL EAC	
Accessories	Includes mounting accessories	Customer specified
Packing	Individually packed with instructions	Industrial packs



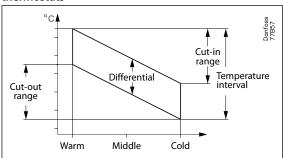
Functions

Thermostat function

The thermostat regulates by cutting off or cutting in current to the compressor. Depending on the temperature registered by the thermostat sensor, the thermostat controls the compressor by powering it (cut-in) or depowering it (cut-off). The thermostat can be used either as an evaporator thermostat or a room thermostat.

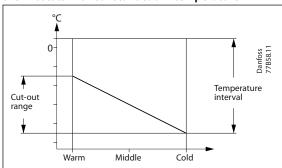
All normal function thermostats have a cut-out temperature range and a cut-in temperature range. The differential is defined as the difference between cut-in and cut-out temperatures. However, the temperature settings of fixed function thermostats are non-adjustable.

Figure 1: Cut-in, cut-out and differential for normal thermostats



On thermostats with constant cut-in temperature, B6 type, the terms "differential" and "cut-in temperature range" do not apply. The only relevant terms are "cut-out temperature range" and "temperature interval".

Figure 2: Cut-out and temperature interval for thermostats with constant cut-in temperature



Function and operation mode

The description covers the 077B types used as Service thermostats. Function and operation modes for the entire portfolio are described in the data sheet "Thermostats for refrigerators and freezers, 077B"



Table 2: Function and operation mode B0 and B02 versions

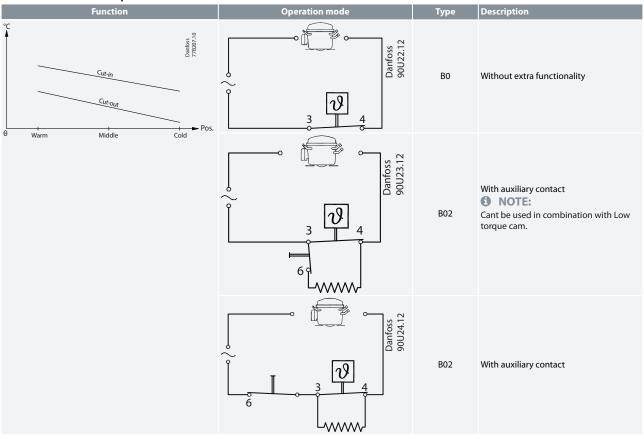


Table 3: Function and operation mode B20 and B3 versions

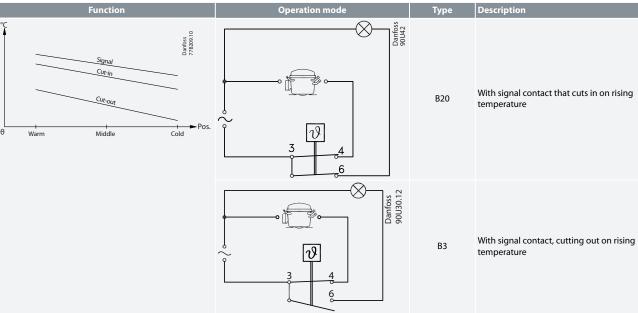




Table 4: Function and operation mode B4 versions

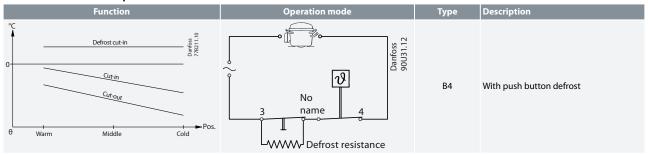
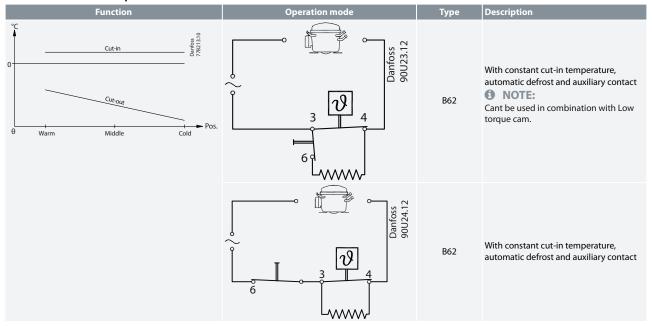


Table 5: Function and operation mode B62 versions



Applications

Thermostat 077B is used to control the temperature in refrigerators, upright and chest freezers, liquid coolers, bottle coolers and small commercial refrigeration appliances.

The thermostat can be used as an evaporator thermostat or a room thermostat.

The Service Thermostat version have a wider regulating range than standard thermostats, and are optimized for servicing on all refrigerating and freezing appliances independent of the make of thermostats.

077B thermostats are available with normal function, fixed cut-in and cut-out temperature, constant or variable cutin temperature for automatic defrost, and with a pushbutton for semi-automatic defrost.

The thermostats can be supplied with the following supplementary functions:

- Auxiliary contact
- Change-over contact
- Signal contact
- Signal contact + series contact
- Signal contact + super freeze-function and indication of same
- Enclosed Brake Device contacts for appliances charged with flammable refrigerants
- Low torque spindle stop turn



Product specification

Product identification

Relevant product data is available on the box label, and on the product laser engraving.

Figure 3: Box label for 077B thermostat, type B0

Thermostats **077B0007** B0 12587723 BN 2 4791 Industrial pack 1034534 90 pcs. C € EH[_c**™**us € 19 BEAB

Figure 4: Laser engraving on 077B thermostat

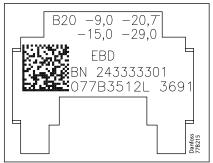
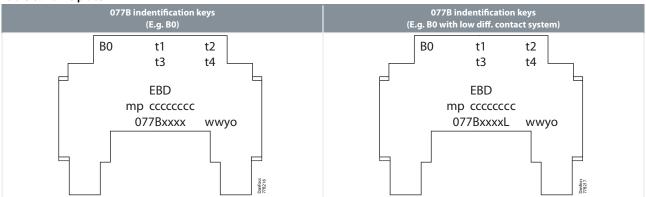


Table 6: Name plate



t1	Cut-in temp. in pos. warm	077Bxxxx	Danfoss code number
t2	Cut-in temp. in pos. cold	077BxxxxL	Danfoss code number
t3	Cut-out temp. in pos. warm	ww	Week no.
t4	Cut-out temp. in pos. cold	у	Year (last digit)
mp	Manufacturing place	0	No. of order this week
EBD	EBD function (optional)		

Table 7: Label designation

Position	Inscription	Explanation
Product engraving; Box label	B26 on laser engraving (pos. 1), B0 on label	Type of product
Box label	Thermostats	Product group
Product engraving; Box label	077B0007 (box), 077B2602 (laser engraving pos. 4)	Code number
Box label	12587723	Order no.
Box label	BN 2	Internal production line code
Box label	4791	Internal production time code
Box label	Made in Slovakia	Manufacturing site acc. to EN standards
Box label	Industrial pack	Packing format
Box label	1034534	Internal vendor code no.
Box label	90 pcs.	Quantity of products in pack
Box label	(Approval logos)	Approved by relevant approval authority (BEAB, CE, EAC, UL, ENEC, LLC-CDC)
Product engraving	BN (pos. 3)	Internal production line code

Service kit, type B0 - B62

Position	Inscription	Explanation
Product engraving	115349472 (pos. 2)	Customer code number (for thermostats made to order)
Product engraving	3691 (pos. 6)	Internal production code denoting time of production
Product engraving	(pos. 11)	Data Matrix, ECC 200

• NOTE:

Laser engravings are different depending on type and customer requirements.

Design and materials

Figure 5: 077B design and materials cut-away

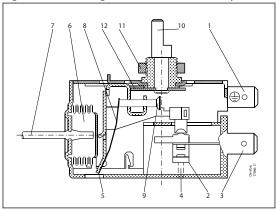


Table 8: 077B design and materials

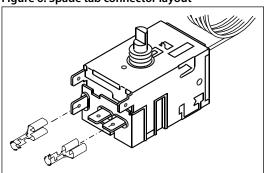
	9	
Position	Item	Material specification
1	Earth spade tab	Brass (AZ)
2	Contact system complete	Thermoplastic material, silver, brass (AZ)
3	Connection spade tab	CuZn
4	Differential screw	Zn
5	Main arm	Brass (AZ)
6	Bellows element	CuSn
7	Capillary tube/sensor	Copper/tin
8	Main spring	Spring steel
9	Cut out screw	Steel
10	Spindle	Zn
11	Nut	Steel
12	Range curve	Brass (AZ)

Electrical connections and specifications

Connections

077B thermostats are available with spade connectors in either $4.8 \times 0.8 \text{ mm}$ or $6.3 \times 0.8 \text{ mm}$.

Figure 6: Spade tab connector layout





Electrical specifications

The series contact cuts out when the spindle is turned to position "stop". Both the main and signal contacts are cut out. The series contact withstands a max. load of 6/36 A or 8/40 A (FLA/LRA).

The auxiliary contact cuts out when the spindle is turned to position "stop". The auxiliary contact can be used to cut out a heating element, for example, also in line with the main switch. The contact withstands 6/36 A 240 V AC / 50 Hz or 8/40 A 240 V AC / 50 Hz.

The signal contact is used to set off an alarm (audible or visual) when the sensor temperature exceeds 3 – 5 °C of the cut-in one. The signal contact withstands a max. load of 0.1 A NI (Resistive).

The reversing switch (changeover contact) is mainly used to control 3/2-way solenoid valves in dual temperature cabinets. The changeover contact withstands a max. load of 0.5 A NI (resistive) or 0.1 A (inductive).

The super function contact cuts in when the spindle is turned to position "super". The compressor runtime is consequently unlimited. The super function contact withstands a max. load of 0.1 A NI (resistive).

Table 9: Relay contact configuration

Relay contacts	Functions	Туре	Contact rating for Europe (250 V)	Contact rating for USA (240 V)
3-4	Main contact	B0, B02, B025, B04, B045, B2, B24, B25, B26, B3, B34, BB4, B5, B52, B53, B6, B62, B63	6 (6) A	FLA:6. RLA: 36
3-6	Auxiliary contact	B02, B52, B62	6 (6) A	FLA:6. RLA: 36
3-6	Signal contact	B2, B24, B25, B26	0.1 A	FLA:0.1. RLA: NI (Resistive)
3-6	Changeover contact	B025, B04, B53, B63	0.5 (0.1) A	FLA:0.1. RLA: 0.6
3-8	Super freezer contact	B26	0.1 A	FLA:0.1. RLA: NI (Resistive)
3-8	Series contact	B25	6 (6) A	FLA:6. RLA: 36

• NOTE:

Relay contact ratings are the same for all thermostats in 077B series, including Service thermostats.

Pressure and temperature

Pressure data

Factory set barometric pressure for service thermostats: 760 mm Hg (1013 hPa).

Thermostats made to order can be delivered with alternative barometric settings for e.g. high-altitude application, which should be considered in case a service thermostat is applied.

Temperature ranges

Service thermostats have these temperature settings

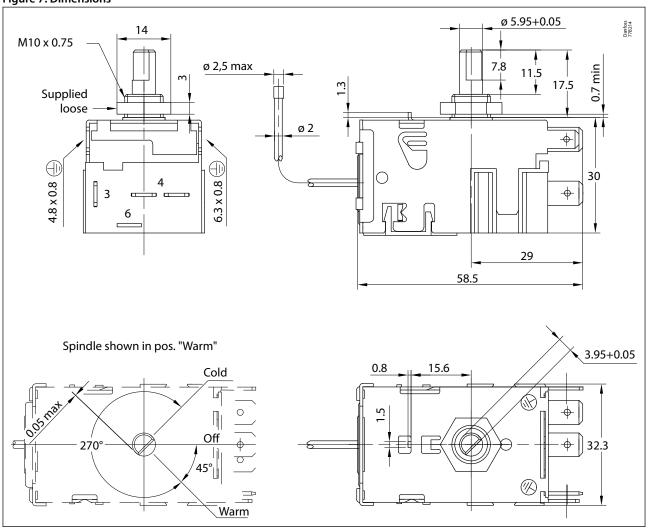
Table 10: 077B temperature settings

rable for or recompensation section.		
Description	Temperature range [°C]	Temperature range [°F]
Temperature interval	-42 – 11 °C	-44 – 52 °F
Cut-out temperature range	5 – 20 °C	41 – 68 °F
Differential (depending on spindle position and type)	3 – 5 °C	37 – 104 °F
Constant cut-in temperature (type 077B6 only)	1 – 11°C	34 – 52 °F
Signal temperature	3 – 5°C higher than cut-in temperature	37 – 41 °F higher than cut-in temperature
Ambient temperature range	-25 – 65 °C	-13 – 149 °F



Dimensions

Figure 7: Dimensions





Ordering

Packing format definitions

- Single pack contains 1 item.
- Multipack contains several items, individually packed, so that customers can purchase 1 item and receive all relevant documentation.
- Industrial pack contains several items that are not individually packed. Industrial packs cannot be broken down, and will only contain documentation on pack level, not on item level.
- Pallet pack contains several items on a pallet.

Service kits

Ordering data is provided in two separate tables, one with relevant selection critera in °C and a second table with relevant selection criteria in °F.

SI units

Table 11: Ordering 077B service thermostats, °C data

Туре	Warm cut-out [°C]	Warm cut- in [°C]	Warm signal diff. [°C]	Warm defrost [°C]	Cold cut-out [°C]	Cold cut-in [°C]	Cold signal cut-in [°C]	Cap. tube length [m]	Pack format	Qty/ pack	Code no.
ВО	-5.5 ℃	2.0 °C			-25.0 °C	-13.5 °C		1.3 m	Multi pack	40 pc	077B7001
ВО	-15.0 °C	-7.8 ℃			-32.5 °C	-21.0 °C		2.3 m	Multi pack	40 pc	077B7005
ВО	6.0 °C	11.5 ℃			-8.5 °C	-1.0 °C		2.0 m	Multi pack	40 pc	077B7008
B02	-1.0 °C	3.5 ℃			-11.0 °C	-5.5 ℃		1.5 m	Multi pack	40 pc	077B7004
B20	-17.0 °C	-10.0 °C	4.0 °C		-34.5 °C	-24.0 °C	-18.0 °C	2.3 m	Multi pack	40 pc	077B7006
В3	-17.0 °C	-10.0 °C	4.0 °C		-34.5 °C	-24.0 °C	-19.0 °C	2.3 m	Multi pack	40 pc	077B7007
B4	-7.5 °C	0.0 °C		6.0 °C	-22.0 °C	-12.0 °C		1.3 m	Multi pack	40 pc	077B7002
B62	-11.0 °C	3.5 ℃			-27.5 °C	3.5 ℃		1.6 m	Multi pack	40 pc	077B7003

Imp. units

Table 12: Ordering 077B service thermostats, °F data

Туре	Warm cut-out [°F]	Warm cut- in [°F]	Warm signal diff. [°F]	Warm defrost [°F]	Cold cut-out [°F]	Cold cut-in [°F]	Cold signal cut-in [°F]	Cap. tube length [m]	Pack format	Qty/ pack	Code no.
ВО	22.1 °F	35.6 °F			-13.0 °F	7.7 °F		51.2 in	Multi pack	40 pc	077B7001
ВО	5.0 °F	18.0 °F			-26.5 °F	-5.8 °F		90.5 in	Multi pack	40 pc	077B7005
ВО	42.8 °F	52.7 °F			16.7 °F	30.2 °F		78.7 in	Multi pack	40 pc	077B7008
B02	30.2 °F	38.3 °F			12.2 °F	22.1 °F		59.1 in	Multi pack	40 pc	077B7004
B20	1.4 °F	14.0 °F			-30.1 °F	-11.2 °F		90.5 in	Multi pack	40 pc	077B7006
В3	1.4 °F	14.0 °F			-30.1 °F	-11.2 °F		90.5 in	Multi pack	40 pc	077B7007
B4	18.5 °F	32.0 °F		42.8 °F	-7.6 °F	10.4 °F		51.2 in	Multi pack	40 pc	077B7002
B62	12.2 °F	38.3 °F			-17.5 °F	38.3 °F		63.0 in	Multi pack	40 pc	077B7003

Accessories and spare parts

Spare parts

077B thermostats are not serviceable, and no spare parts are available.

Accessories

Danfoss offers a wide range of accessories in various colours, including items like dial plates, washers and knobs. In the list you will find a selection, but for specialized items contact your local Danfoss representative.



Figure 8: Accessories

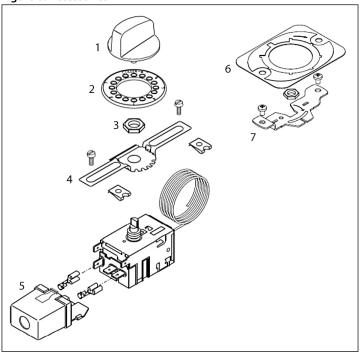


Table 13: Thermostat accessory

Type Designation	Item no.	Packing format	Qty/pack	Code no.
Dial plate	6	Industrial pack	475 pc	077B8943
Screw M4 x 6	7	Industrial pack	2.000 pc	077B8945
Handknob, white	1	Industrial pack	480 pc	077B8960
Mounting plate, low	4	Industrial pack	500 pc	077B8941
Washer, white	2	Industrial pack	480 pc	077B8970
Handknob, white Countersinked	1	Industrial pack	480 pc	077B8961
Nut	3	Industrial pack	1.500 pc	077B8992
Mounting plate	4	Industrial pack	500 pc	077B8842
Washer, black, White print 0-7	2	Industrial pack	480 pc	077B8976
Washer, white, Black print 0-7	2	Industrial pack	480 pc	077B8973
Terminal cover	5	Industrial pack	100 pc	077B8901
Washer, white, Black print 0-9	2	Industrial pack	480 pc	077B8974
Handknob, black Countersinked	1	Industrial pack	480 pc	077B8963
Dial plate	6	Industrial pack	575 pc	077B8942
Washer, black	2	Industrial pack	480 pc	077B8971
Mounting plate	4	Industrial pack	500 pc	077B8925
Mounting plate	4	Industrial pack	500 pc	077B8940



Certificates, declarations, and approvals

The list contains all certificates, declarations, and approvals for this product type. Individual code number may have some or all of these approvals, and certain local approvals may not appear on the list.

Some approvals may change over time. You can check the most current status at danfoss.com or contact your local Danfoss representative if you have any questions.

Electromechanical cold controls are generally classified as individual components, also when assembled in refrigeration appliances. Hence some regional authorities stipulate cold controls to be subject to an individual approval.

Table 14: Certificates, declarations, and approvals

File name	Document type	Document topic	Approval authority
БЛ08.В.01620	Electrical - Safety Certificate	LVD	EAC RU C-DK
C 1162N - CAT 0673.14	Electrical - Safety Certificate		BEAB
UL E31024	Electrical - Safety Certificate		UL
MD2012.2 EBD Rev. A2	Manufacturers Declaration	Packaging Directive/RoHS	Danfoss
EU.D 2018.11.A1	EC Declaration	LVD	Danfoss
IB-12-8-100	Explosive - Safety Certificate		IBExU
UA.089.D.00185-17	UA Declaration	EMCD/LVD	LLC CDC EURO-TYSK
IB-14-8-057	Explosive - Safety Certificate	Grilon	IBExU
China RoHS.A01	Manufacturers Declaration	China RoHS	Danfoss
MD2017 REACH.02	Manufacturers Declaration	REACH	Danfoss

ISO certification

Danfoss Appliance Controls is certified by Bureau Veritas in ISO14001, ISO9001 and ISO45001.



Online support

Danfoss offers a wide range of support along with our products, including digital product information, software, mobile apps, and expert guidance. See the possibilities below.

The Danfoss Product Store



The Danfoss Product Store is your one-stop shop for everything product related—no matter where you are in the world or what area of the cooling industry you work in. Get quick access to essential information like product specs, code numbers, technical documentation, certifications, accessories,

Start browsing at store.danfoss.com.

Find technical documentation



Find the technical documentation you need to get your project up and running. Get direct access to our official collection of data sheets, certificates and declarations, manuals and guides, 3D models and drawings, case stories, brochures, and much more.

Start searching now at www.danfoss.com/en/service-and-support/documentation.

Danfoss Learning



Danfoss Learning is a free online learning platform. It features courses and materials specifically designed to help engineers, installers, service technicians, and wholesalers better understand the products, applications, industry topics, and trends that will help you do your job better.

Create your Danfoss Learning account for free at www.danfoss.com/en/service-and-support/learning.

Get local information and support



Local Danfoss websites are the main sources for help and information about our company and products. Find product availability, get the latest regional news, or connect with a nearby expert—all in your own language.

Find your local Danfoss website here: www.danfoss.com/en/choose-region.

Danfoss can accept no responsibility for possible errors in catalogues, brochures and other printed material. Danfoss reserves the right to alter its products without notice. This also applies to products already on order provided that such alterations can be made without subsequential changes being necessary in specifications already agreed. All trademarks in this material are property of the respective companies. Danfoss and the Danfoss logotype are trademarks of Danfoss A/S. All rights reserved.